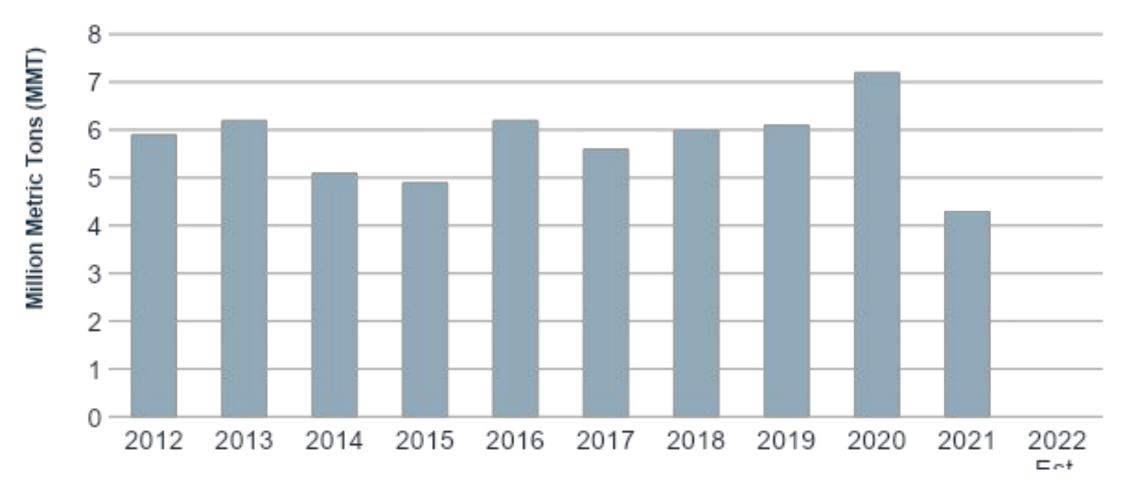


Production

• Primarily Soft White Wheat 2.34M WA Planted acres Majority dryland 730,000 • Ave 211 Million OR Planted acres bushels/year 1.265M (5.75 MMT)ID Planted acres

PNW Soft White Production



Source: USDA/WGC



FARM

W//HIE/A/

RIVER/RAIL

OCEAN

TOP DESTINATIONS WHITE WHEAT

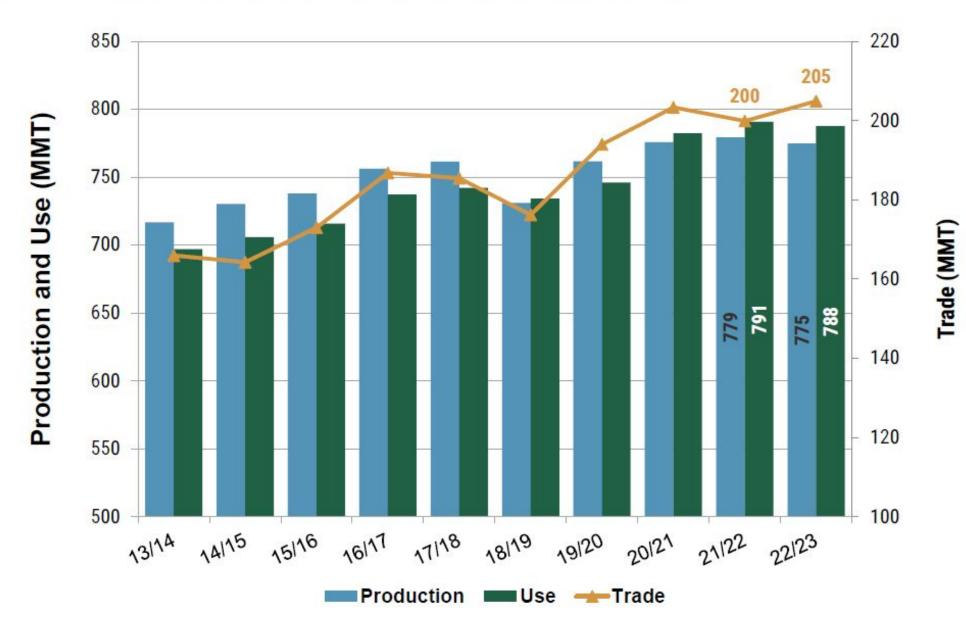


Markets

•85-90% of Oregon Wheat is Exported

•Major customers: North and South Asia

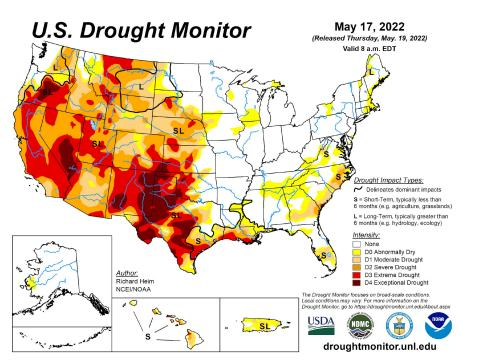
World Wheat Production, Use and Trade





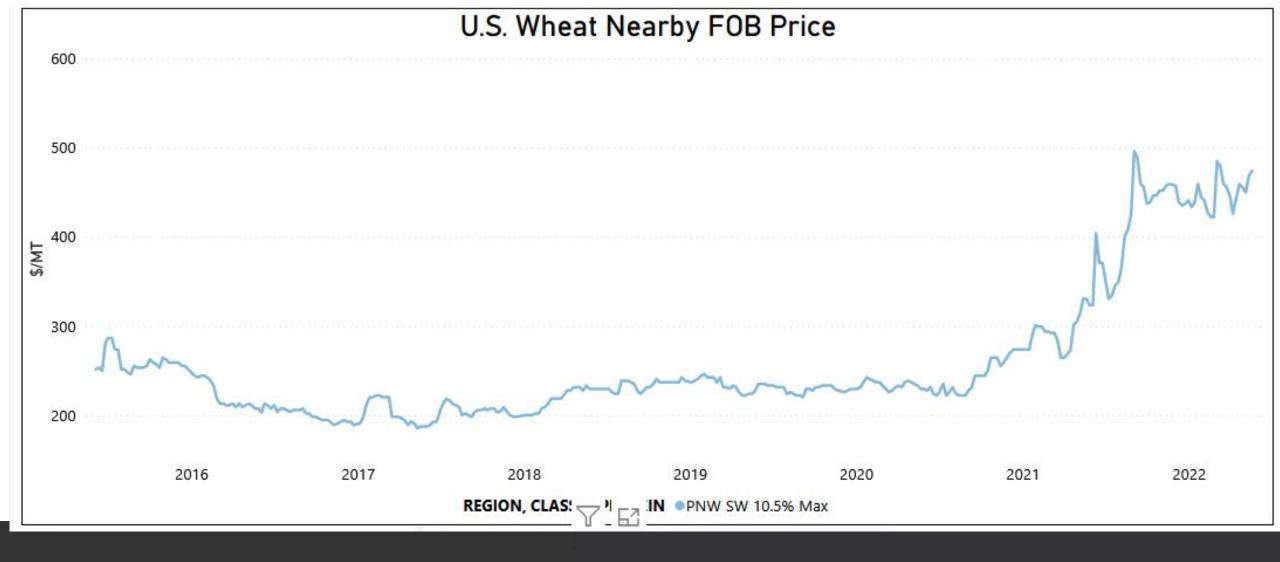
USDA Foreign Agricultural Service

Source: State Statistics Service of Ukraine (Rosstat for Crimea Oblast



Market Impacts

- Tight Stocks
- Russian Wheat Export Tax
- Ukraine/Russia War
- Input Costs; Freight Rates
- Protectionist Measures
- 2022 Crop Outlook



Friday, May 13, 2022
PNW SW 10.5% Max 468.47

Source: US Wheat Associates





Upcoming Issues

•Input Prices and Availability

•Long-Term Drought Impacts

•Farm Bill and Risk Mitigation



Investing to Research



WHEAT VARIETAL DEVELOPMENT SOIL AND CARBON CENTER



RESILIENT DRYLAND FARMING HERBICIDE RESISTANT WEEDS INITIATIVE



Investing to Markets and Technology

Certification, Testing

Precision Agriculture

Stewardship Practices

Quality

OREGUN VHEAT

Contact

Amanda Hoey, CEO ahoey@oregonwheat.org

www.owgl.org